





University Hospital Kerry

2020 survey results

Respondents

င္ပိုင္

111

Number of respondents



51%Participation rate



Stages of care



Care while pregnant (antenatal care)

Care provided in the hospital and the community

Ratings of 'care while pregnant (antenatal care)' were about the same as the national average. The joint highest-scoring questions related to being treated with respect and dignity and the receipt of information on giving up smoking. The lowest-scoring question related to the receipt of information about changes in mental health while pregnant.







Care during labour and birth

Care provided in the hospital

Ratings of 'care during labour and birth' were about the same as the national average. The highest-scoring question for this stage related to the involvement of a partner or companion during labour and birth. The lowest-scoring question related to the involvement of women in decisions about care during labour and birth.



Care in hospital after the birth

Care provided in the hospital

Ratings of 'care in hospital after the birth' were about the same as the national average. The highest-scoring question related to being treated with respect and dignity. The lowest-scoring question related to 'debriefing' and the opportunity for women to ask questions about their labour and birth after the baby was born.



Specialised care*

Care provided in the hospital

75% of women said that they had a very good overall experience of the care their baby received in the neonatal unit in University Hospital Kerry, compared with 70% nationally.







Feeding

Care provided in the hospital and the community

Ratings of 'feeding' were about the same as the national average. The highest-scoring question related to respect for decisions about how women wanted to feed their baby. The lowest-scoring question related to support and encouragement provided to women with feeding their baby while in hospital.



Care at home after the birth

Care provided in the community

Ratings of 'care at home after the birth' were about the same as the national average. The highest-scoring question related to being treated with respect and dignity at home after the birth. The lowest-scoring question related to the time spent by the GP practice nurse/midwife discussing mental health at the 6-week check-up.



^{*}See page 18 of this report for more information.

Contents

About the National Maternity Experience Survey	4
About this report	4
What were the findings for women who gave birth in University Hospital Kerry?	5
Who took part in the survey?	5
Interpreting the results presented in this report	7
Experiences of maternity care for women who gave birth in University Hospital Kerry	8
Areas that scored above and below the national average	8
Care while pregnant (antenatal care)	9
Care during labour and birth	13
Care in hospital after the birth	15
Specialised care	17
Feeding	18
Care at home after the birth	20
Overall experience	23
Focus on: Involvement in decisions, confidence in staff, and respect and dignity	/ 23
In their own words: analysis of women's comments	26
Conclusion	. 30
Appendix 1: Areas that scored above or below the national average	.31
Improvement map	31
Appendix 2: Description of models of maternity care	. 33
Deferences	35

About the National Maternity Experience Survey

The National Maternity Experience Survey offers women the opportunity to share their experiences of Ireland's maternity services. The survey is part of the National Care Experience Programme, a joint initiative by the Health Information and Quality Authority (HIQA), the Health Service Executive (HSE) and the Department of Health. The National Care Experience Programme seeks to improve the quality of health and social care services in Ireland by asking people about their experiences of care and acting on their feedback. The survey reflects a commitment made in the National Maternity Strategy 2016-2026 to evaluate maternity services from the perspectives of the women who use them.⁽¹⁾

The survey questionnaire contains 68 questions which capture the whole maternity pathway from antenatal care, through labour and birth, to postnatal care in the community. The National Maternity Experience Survey includes questions taken or adapted from a library of questions developed by the National University of Ireland, Galway (NUIG) in collaboration with the National Care Experience Programme. More information on the survey design can be found at

https://yourexperience.ie/maternity/about-the-survey.

The aim of the survey is to learn from the experiences of women to improve the safety and quality of the care that they and their baby receive. HIQA, the HSE and the Department of Health have committed to acting on the findings of the National Maternity Experience Survey to improve the quality of maternity care services in Ireland. Quality improvement plans have been developed by the HSE at national and local levels to address the issues highlighted in the survey.

About this report

This report focuses on the experiences of women who gave birth in University Hospital Kerry. In Ireland, maternity care is provided by a mix of hospital-based and community-based services. This report includes women's experiences of the care provided both in University Hospital Kerry, and by general practitioners and public health nurses based in the community.



What were the findings for women who gave birth in University Hospital Kerry?

The majority of women who gave birth in University Hospital Kerry said they had a positive overall experience. 85% said their maternity care was good or very good, which is the same as the national average. The hospital scored close to the national average for every stage of care.

58% of women who gave birth in University Hospital Kerry said that they were offered a choice of the type of maternity care they would receive. Options included public care, consultant-led private or semi-private care, and community midwifery care.

Women's ratings of the support and encouragement they received with feeding when in hospital were significantly above the national average.

The lowest-scoring questions were Q9 and Q38, which asked whether women were given enough information about mental health changes while pregnant and if they received enough emotional support in the neonatal unit if their baby was admitted there.

The responses to the three free-text questions provided very detailed information on women's experiences while in University Hospital Kerry and the maternity care they received in the community before and after giving birth. These comments identified the caring and helpful attitudes of healthcare professionals but also highlighted the difficulties that some women experienced in accessing help when they needed it.

Who took part in the survey?

217 women who gave birth in University Hospital Kerry in October and November 2019 were invited to participate in the survey. 111 women completed the survey, representing a response rate of 51%. Table 1 provides information on the characteristics of the women who gave birth in University Hospital Kerry who responded to the survey. Most of these women said they lived in Kerry.

¹ It is important to note that the Covid-19 pandemic may have had an impact on the number of survey responses received. However, the women who were invited to take part gave birth prior to the pandemic and the maternity care they received was thus unlikely to have been affected.



Table 1. Characteristics of respondents who gave birth in University Hospital Kerry.

Age category		
	No.	%
Under 25	7	6.3%
25-29	20	18.0%
30-34	35	31.5%
35-39	34	30.6%
40 or older	15	13.5%
Previous births		
None	34	34.3%
One or two	56	56.6%
Three or more	9	9.1%
Ethnic group		
White Irish	90	82.6%
Any other White background	12	11.0%
African	1	0.9%
Indian/Pakistani/Bangladeshi	1	0.9%
Arabic	1	0.9%
Mixed	2	1.8%
Other	2	1.8%
County of residence		
Cork	1	0.9%
Kerry	104	93.7%
Limerick	6	5.4%

Interpreting the results presented in this report

In this report, scores out of 10 are given for relevant questions belonging to a stage of maternity care or to a stage as whole. A score of 0 indicates a very negative experience and a score of 10 indicates a very positive experience. Some questions simply provide descriptive information and these questions are not given a score out of 10.

Statistical tests were carried out to examine if there were significant differences between the scores for specific groups, for example for people who gave birth in University Hospital Kerry, and the national average. Throughout this report, when the hospital scored significantly above the national average, this is described as 'higher'. When the hospital scored significantly below the national average, it is described as 'lower'. When there is no statistically significant difference between the hospital's score and the national average, it is described as 'about the same'. For more information on the analyses please consult Appendix 3 of the 2020 national report, available at www.yourexperience.ie.

There were three free-text questions in the survey which asked women about the positive aspects of their experiences and where improvements were required. Quotations from women are presented in a dedicated chapter. These quotations have been redacted to remove any information that could identify an individual.

Experiences of maternity care for women who gave birth in University Hospital Kerry

Areas that scored above and below the national average

Using a methodology set out in appendix 1 this section lists the questions where women who gave birth in University Hospital Kerry rated their experiences as significantly above or below the national average. It is important to note that even for questions that scored significantly above the national average, there is still room for improvement. The list includes the relevant stage of care and question number for each area.

Areas that scored above the national average

Feeding

Support and encouragement with feeding in hospital | Q43.

Of the 104 women who answered this question, 66 (63.5%) said that, during their stay in hospital, their healthcare professionals always gave them adequate support and encouragement with feeding their baby.

Areas that scored below the national average

In University Hospital Kerry, the scores for all questions were the same as or above the national average. While no specific areas for improvement were identified using the methodology outlined in Appendix 1, there was still room for improvement. Participants' comments also identified areas where improvement was possible.



Care while pregnant (antenatal care)

The first seven questions for this stage asked women to provide information about the first healthcare professional they contacted when they knew they were pregnant, the types of maternity care they were offered, and whether they attended antenatal classes or courses. The results for these questions are presented in Tables 2 and 3. A description of the types of maternity care is provided in Appendix 2.

The remaining 10 questions asked about the information and support women received during their antenatal care. These questions were scored out of 10, with the scores for the stage as a whole compared against the national average in Figure 2, and compared by participants' county of residence in Figure 3. The scores for the individual questions are compared against the national average in Figure 4.

It is important to note that the questions for this stage of care relate both to care provided in the community and care provided in University Hospital Kerry.

Table 2. Number of births and first healthcare professional contacted.

Q1. In your most recent pregnancy, did you give birth to		
	No.	%
A single baby	110	99.1%
Twins	1	0.9%
Triplets, quads or more	0	0.0%
Q2. Who was the first healthcare profe thought you were pregnant?	ssional you saw when y	you
GP / family doctor	102	91.9%
Midwife	1	0.9%
Other	8	7.2%

64 women (57.7%) who gave birth in University Hospital Kerry said that they were offered a choice of maternity care, while 28 (25.2%) said they were not offered any choices. Figure 1 shows the choices of maternity care that were offered to women and the type of care that they actually received.



Figure 1. Types of maternity care offered and received in University Hospital Kerry.

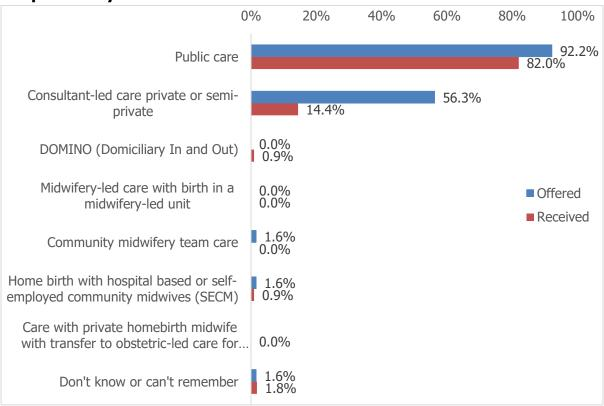


Table 3. Results for questions on antenatal classes or courses attended by women who gave birth in University Hospital Kerry.

Q6. During your pregnancy were you offered any antenatal classes or courses?		
	No.	%
Yes, and I did them	48	43.2%
Yes, but I did not do them	49	44.1%
No	12	10.8%
Don't know or can't remember	2	1.8%
Q7. Are there any particular reasons you did not go or courses?	to antena	tal classes
It was not my first baby	41	83.7%
It was my first baby but I didn't want to go to classes	2	4.1%
There were no available spaces/they were booked out	0	0.0%
I couldn't find classes that were right for me	0	0.0%
There were no classes near me	1	2.0%
I had other commitments	4	8.2%
Other	1	2.0%

10 questions explored whether women received sufficient information on their health and care, were involved in decisions about their antenatal care and had confidence and trust in their healthcare professionals. These questions were scored out of 10, with the scores for the stage as a whole compared against the national average in Figure 2. Scores for this stage of care are compared by the county of residence of women who gave birth in University Hospital Kerry in Figure 3. Scores for the individual questions are compared against the national average in Figure 4.

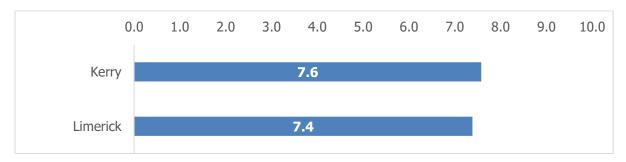
Women who gave birth in University Hospital Kerry rated their antenatal care as about the same as the national average.

The joint highest-scoring questions for this stage related to dignity and respect, with 80.9% saying they were always treated with dignity and respect while they were pregnant; and to receipt of information on giving up smoking, with 82.6% saying they definitely received enough information about giving up smoking while they were pregnant. The lowest-scoring question related to information about mental health. 29.9% said they did not receive enough information about changes in their mental health while they were pregnant.

Figure 2. Comparison of 'Care while pregnant (antenatal care)' scores for University Hospital Kerry against the national average.



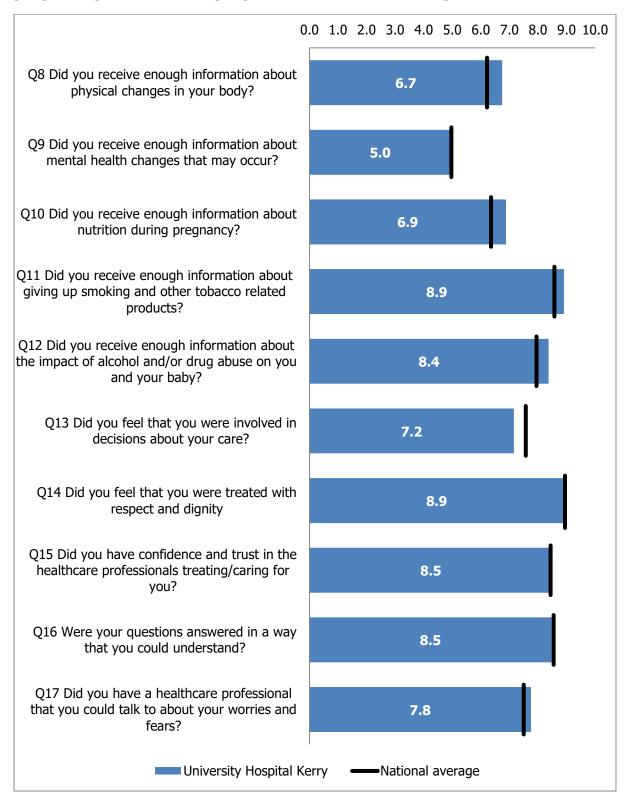
Figure 3. Comparison of 'Care while pregnant (antenatal care)' scores for University Hospital Kerry by respondents' county of residence²



² Results for counties are only shown if five or more women from that county responded.

National Maternity xperience

Figure 4. Comparison of individual question scores for 'Care while pregnant (antenatal care)' against the national average.



Care during labour and birth

This stage of the survey included three questions where women were asked to describe the birth of their baby and whether they were left alone at any point, with the results for University Hospital Kerry shown in Table 4. There were also seven other questions about this stage of care that received scores out of 10. The scores for the stage as a whole are compared against the national average in Figure 5, and for the individual questions in Figure 6.

Women who gave birth in University Hospital Kerry rated their care during labour and birth as about the same as the national average.

The highest-scoring question for this stage related to involvement of a partner or companion, with 91.7% saying that their partner or companion was as involved as they wanted them to be in the labour and birth. The lowest-scoring question related to involvement in decisions during labour and birth. 10 women (9.1%) said that they were not involved in decisions about their care during labour and birth.

Table 4. Results for questions on induction of labour, type of birth and being left alone.

Q18. Thinking about the birth of your baby, was your labour induced?		
	No.	%
Yes	48	43.6%
No	62	56.4%
Don't know or can't remember	0	0.0%
Q19. What type of birth did you have?		
A vaginal birth (no forceps or ventouse suction cup)	51	45.9%
An assisted vaginal birth (e.g. with forceps or ventouse suction cup)	13	11.7%
A planned caesarean birth	23	20.7%
An unplanned caesarean birth	24	21.6%
Q23. Were you (and or your partner or companion healthcare professionals at a time when it worried	d you?	
Yes, during early labour	14	12.6%
Yes, during the later stages of labour	6	5.4%
Yes, during the birth	3	2.7%
Yes, shortly after the birth	10	9.0%
No, not at all	87	78.4%

Figure 5. Comparison of 'Care during labour and birth' scores for University Hospital Kerry against the national average.

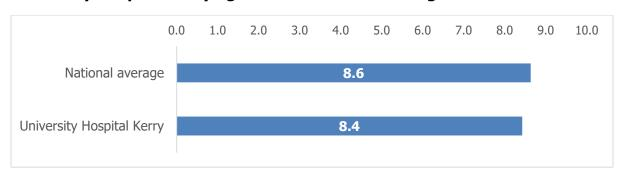
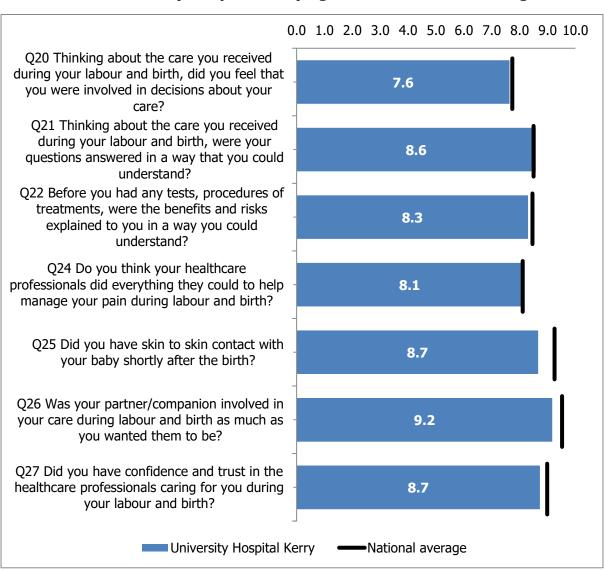


Figure 6. Comparison of individual question scores for 'Care during labour and birth' in University Hospital Kerry against the national average.



Care in hospital after the birth

The questions for this stage related to the care women who gave birth in University Hospital Kerry received after the birth of their baby. All of the questions for this stage were given a score out of 10. The scores for the stage as a whole are compared against the national average in Figure 7, and for the individual questions in Figure 8.

Women who gave birth in University Hospital Kerry rated their care in hospital after the birth as about the same as the national average.

The highest-scoring question for this stage related to respect and dignity, with 78% saying they were always treated with respect and dignity in hospital after the birth. The lowest-scoring question related to 'debriefing'. 28 women (29.5%) said that they did not have the opportunity to ask questions about their labour and birth after the baby was born.

Figure 7. Comparison of 'Care in hospital after the birth' scores for University Hospital Kerry against the national average.

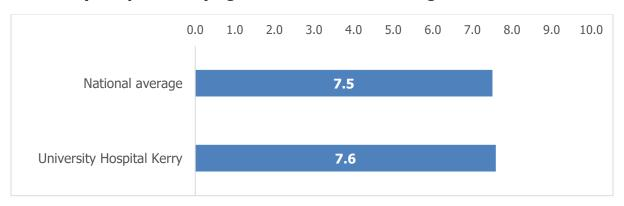
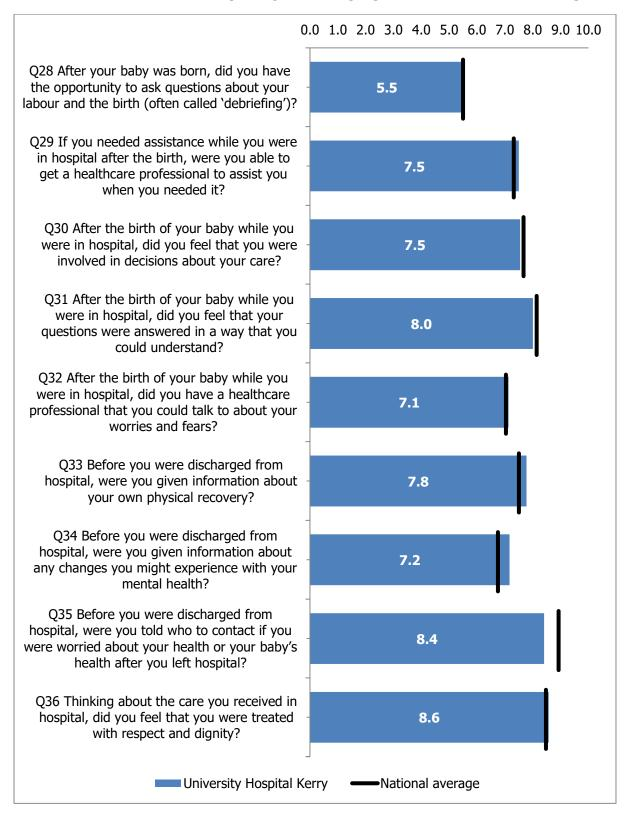


Figure 8. Comparison of individual question scores for 'Care in hospital after the birth' in University Hospital Kerry against the national average.



Specialised care

The questions for this stage explore the experiences of women whose babies required specialist care in a neonatal unit after birth. Women whose baby was not admitted to a neonatal unit did not answer Q38 or Q39. The results for Q37 and Q38 are shown in Table 5. Q39 asked women to rate their experience of the care their baby received in the neonatal unit from 0 to 10 and the results for University Hospital Kerry are compared against the national average in Figure 9.

75% of women said that they had a very good overall experience of the care their baby received in the neonatal unit, compared with 70% nationally.

Table 5. Admission to the neonatal unit and emotional support.

Q37. Following the birth, did your baby spend any time in the neonatal unit?		
	No.	%
Yes	16	14.7%
No	93	85.3%
Don't know or can't remember	0	0.0%
Q38. While your baby was in the neonatal unit, did you receive enough emotional support from healthcare professionals?		
Yes, always	5	31.3%
Yes, sometimes	5	31.3%
No	4	25.0%
I did not want or need any emotional support	1	6.3%
Don't know or can't remember	1	6.3%

Figure 9. Comparison of overall ratings of experiences in the neonatal unit at University Hospital Kerry against the national average.



Feeding

This stage included two questions asking women when their healthcare professionals discussed the different options for feeding their baby, and how they fed their baby in the first few days after birth. The results for these questions are shown in Table 6. The other questions for this stage explored whether women felt supported and respected by healthcare professionals in feeding their baby, both in the hospital and after they had returned home. These questions were scored out of 10, with the scores for the stage as a whole compared against the national average in Figure 10 and individual questions compared against the national average in Figure 11.

Women who gave birth in University Hospital Kerry rated the 'Feeding' questions as about the same as the national average.

Most women (75.5%) said that their decision about how they wanted to feed their baby were always respected by their healthcare professionals. The lowest-scoring question for this stage related to support and encouragement, with five women (4.8%) saying that they did not get adequate support and encouragement with feeding their baby while they were in hospital.

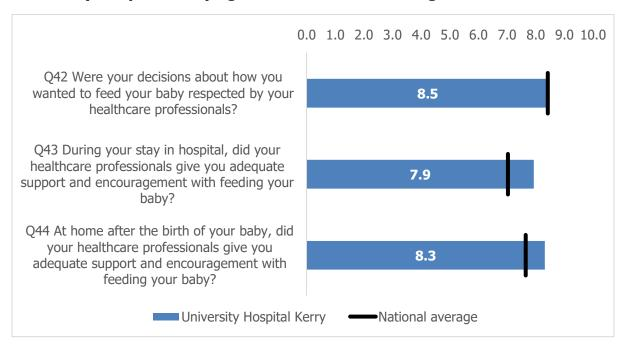
Table 6. Results for questions on discussion of feeding options and the methods of feeding used.

Q40. Did your healthcare professionals discuss with you the different options for Feeding?		
	No.	%
Yes, during pregnancy	83	74.8%
Yes, during labour or immediately after birth	20	18.0%
Yes, after birth while in hospital	40	36.0%
Yes, after birth while at home	14	12.6%
No	8	7.2%
I did not want or need discussion of different options	9	8.1%
Don't know or can't remember	1	0.9%
Q41. In the first few days after the birth, how was your baby fed?		
Breast milk (or expressed breast milk) only	28	25.2%
Both breast and formula (bottle) milk	39	35.1%
Formula (bottle) milk only	43	38.7%
Don't know or can't remember	1	0.9%

Figure 10. Comparison of scores for 'Feeding' in University Hospital Kerry against the national average.



Figure 11. Comparison of individual question scores for 'Feeding' in University Hospital Kerry against the national average.





Care at home after the birth

The questions for this stage of maternity care explored women's experiences of postnatal care in the community provided by public health nurses and general practitioners.³ Two questions asked whether women and their babies had been visited at home by a public health nurse and received check-ups with their general practitioner. These appointments are a routine part of postnatal care in Ireland. Another question asked whether women had used local support groups such as mother and baby groups or feeding support groups. The results for these questions for women who gave birth in University Hospital Kerry are summarised in Table 7.

The remaining questions for this stage explored women's experiences of the information and support they received at home after the birth of their baby. These questions were scored out of 10, with the scores for the stage as a whole broken down by the county of residence of women who gave birth in University Hospital Kerry, and compared against the national average in Figure 12. Scores for the individual questions are compared against the national average in Figure 13.

Women who gave birth in University Hospital Kerry rated their care at home after the birth as about the same as the national average. The highest-scoring question for this stage related to being treated with respect and dignity, with 90.7% saying that they were always treated with respect and dignity at home after the birth of their baby. The lowest-scoring question related to the time spent by the GP or practice nurse/midwife discussing mental health at their six-week check-up. 29.6% said that there was not enough time spent discussing their mental health at this check-up.

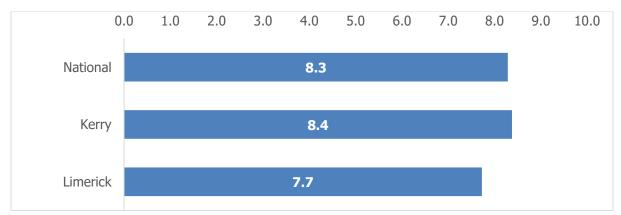
³ While the questions for this stage of care do not directly relate to care provided by University Hospital Kerry, it is important to represent all stages of a woman's maternity care journey in this report.



Table 7. Results for questions on postnatal check-ups and engagement with support groups.

Q46. Since your baby's birth, have you been visited at home by a public health nurse?			
	No.	%	
Yes	110	99.1%	
No	0	0.0%	
Not relevant to my situation	0	0.0%	
Don't know or can't remember	1	0.9%	
Q50. Did your baby receive a 2-week check-up with your general practitioner (GP)?			
Yes	106	95.5%	
No, I did not know about the check-up	1	0.9%	
No, I knew about the check-up but did not attend	3	2.7%	
I attended another healthcare professional for the 2-week check-up	0	0.0%	
Not relevant to my situation	0	0.0%	
Don't know or can't remember	1	0.9%	
Q55. Did you use local support groups, e.g. mother and baby groups, feeding support groups, etc.			
Yes	36	32.4%	
No	74	66.7%	
Don't know or can't remember	1	0.9%	

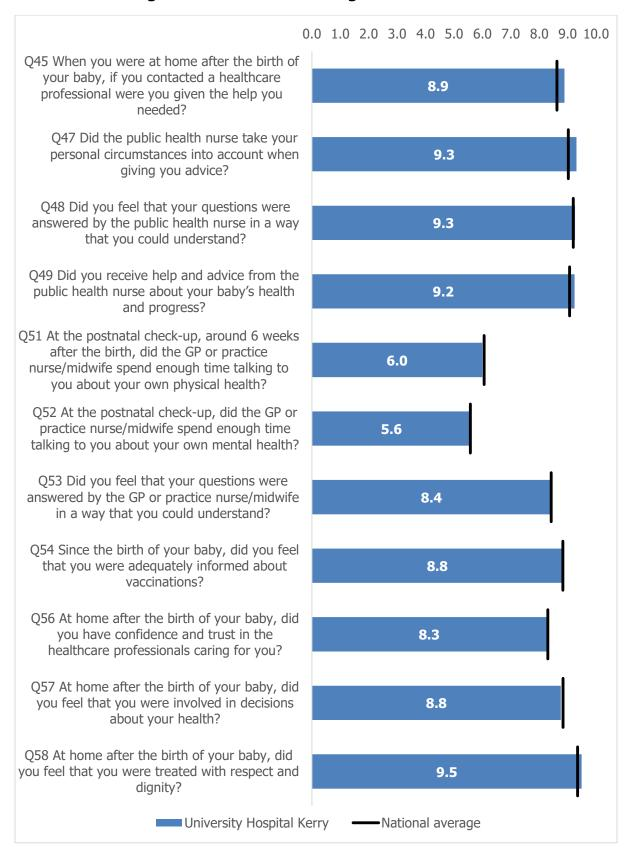
Figure 12. 'Care at home after the birth' scores for women who gave birth in University Hospital Kerry compared by county of residence.⁴



National Maternity Experience Survey

 $^{^4}$ Results for counties are only shown if five or more women from that county responded. Page **21** of **36**

Figure 13. Comparison of individual question scores for 'Care at home after the birth' against the national average.





Overall experience

Two questions examined women's overall experience of maternity care. The first question asked if they knew how to give feedback or make a complaint. 33 women (29.7%) answered 'yes', while 54 (48.6%) answered 'no'. 24 (21.6%) said they did not wish to give feedback or make a complaint.

Women were also asked to rate their overall maternity experience on a scale from 0 to 10, with 10 being the most positive experience, and 0 the most negative experience. 85% of women who gave birth at University Hospital Kerry rated their overall experience as good or very good, the same as the national figure.

Figure 14 shows the average overall experience ratings for University Hospital Kerry compared with the national average.

Figure 14. Comparison of overall maternity experiences scores for University Hospital Kerry against the national average.



Focus on: Involvement in decisions, confidence in staff, and respect and dignity

The National Maternity Strategy 2016-2026 emphasises the importance of women being empowered to make decisions about their maternity care, having confidence and trust in healthcare professionals, and being treated with respect and dignity. This section explores the relationship between these elements and women's overall ratings of the care they received.

11 questions on the survey explore involvement in decisions, confidence and trust, and respect and dignity. The average scores for these questions as a whole for women who gave birth in University Hospital Kerry are compared with the national



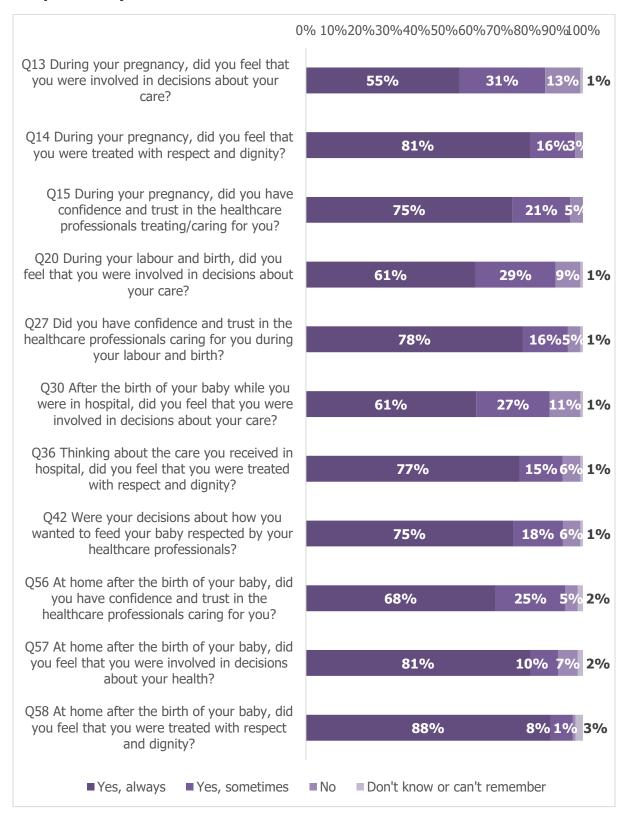
average in Figure 15. The responses for the relevant questions are presented in Figure 16.

Women who gave birth in University Hospital Kerry rated the answers for these questions as about the same as the national average. The highest-scoring question for this stage related to being treated with respect and dignity at home after the birth, with 88.3% saying that they were always treated with respect and dignity at home. The lowest-scoring question related to involvement in decisions, with 55% saying they were always involved in decisions about their care during pregnancy, and the remaining women saying that they were only sometimes involved or not involved in decisions.

Figure 15. Comparison of relevant questions for women who gave birth in University Hospital Kerry with the national average.



Figure 16. Scores for questions about involvement in decisions, confidence and trust and respect and dignity for women who gave birth in University Hospital Kerry





In their own words: analysis of women's comments

Three questions in the survey (questions 61-63) asked women to provide additional information, in their own words, on their maternity experiences. These free-text questions allowed women to give a more in-depth description of specific aspects of their maternity care. In total, 206 comments were received from women who gave birth in University Hospital Kerry.

Figure 17 shows the breakdown of comments by theme for each of the three openended questions. Q61 asked women what was particularly good about their maternity care, Q62 asked women what could be improved, and Q63 asked women if there were any other aspects of their maternity care experience that they would like to describe.

For Q61, most of the comments related to the 'midwives', 'pre-natal/antenatal stage' and 'labour and birth' themes. For Q62, most comments related to the 'staffing levels/pressure', 'communication/information sharing' and 'midwives' themes. Finally, most responses to Q63 related to the 'general and other comment', 'consultants and hospital doctors", and 'general staff/other staff' themes.

It is notable the midwives feature strongly in the responses to each of the three questions and the positive comments significantly outweigh the suggestions for improvement. The high prevalence of comments relating to midwives likely reflects the nature and importance of the interactions that women have with midwives during labour and birth.

Examples of the comments received in response to each free-text question are provided in Figure 18.



Figure 17. Number of participant comments by theme.

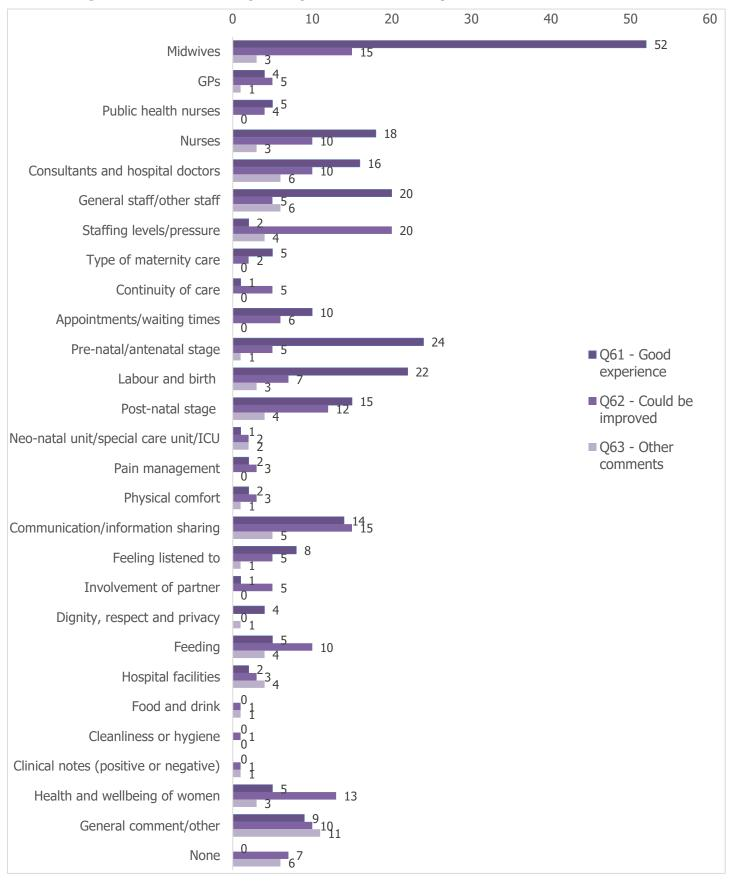




Figure 18. Sample comments.

Q61. Positive comments

"The midwives on the ward were fantastic. They helped me throughout the 6 days I was there."

"My care during pregnancy was excellent. I felt that I was well cared for at all times. Unlike my first pregnancy, I was given a lot of scans. They also looked after any concerns I had and made sure everything was going well. The midwives who took care of me the days after giving birth were exceptional. My GP and public health care were also excellent."

"Nurses were lovely and helpful. Public health nurse is fantastic — a great resource. As I had a CS the Theatre staff were fantastic — was so at ease with them and they were actually very funny! This was my 3rd CS too and the easiest that I recovered from."

Q62. Suggestions for improvement

"More involvement of the partner during delivery as this was an elective c/s. He felt quite unincluded and ignored."

"This was my third pregnancy and I found the wait in hospital appointments was a lot longer this time. No reflection on the midwives, I think they were just understaffed. I was a low risk pregnancy and I waited hours one day for an appt that only took 10 mins in the end. Midwife was doing her best but maybe there could be a better appt system."

"Absolutely no focus whatsoever on mental health. This needs to be changed in my opinion."

Q63. Other comments

"This was my second birth at UHK and I could not fault any aspect of my care on both occasions. The midwives and nurses were always very attentive. I also received exemplary care from my GP."

"Short staffed on post natal ward, did not effect me personally but you'd be afraid incase if something were to go wrong would there be enough staff on."



"Breastfeeding support, lots of posters up in UHK about the importance of breastfeeding but very very minimal support to do it. Perhaps not relevant to this survey but I experienced the same lack of support with my first child 3 years ago also."

Conclusion

What were women's experiences of maternity care in University Hospital Kerry in October 2019?

Most of the participants who gave birth in University Hospital Kerry had a positive experience of maternity care, with 85% saying they had a good or very good overall experience. This is the same as the national average.

Across each stage of care from antenatal care through to postnatal care at home, women who gave birth in University Hospital Kerry rated their care as similar to the national average. 58% of women who gave birth in University Hospital Kerry said that they were offered a choice of the type of maternity care they would receive.

Women's ratings of the support and encouragement they received with feeding in hospital were significantly above the national average. The lowest-scoring questions were Q9 and Q38, which asked whether women were given enough information about mental health changes while pregnant and if they received enough emotional support in the neonatal unit if their baby was admitted there.

The responses to the three free-text questions provided very detailed information on women's experiences while in University Hospital Kerry and the maternity care they received in the community before and after giving birth. These comments identified the caring and helpful attitudes of healthcare professionals but also highlighted the difficulties that some women experienced in accessing help when they needed it.

The findings of the National Maternity Experience Survey will be used by University Hospital Kerry and community maternity care providers in the area to improve the maternity experiences of women who give birth in the hospital.



Appendix 1: Areas that scored above or below the national average Improvement map

It is important for maternity care providers to know if they scored above or below the national average for each question, and this is shown in the improvement map in Figure 19. The improvement map also shows which questions are related to patients' overall experience in hospital. Some questions had a stronger relationship with overall experience than others.

For example, Question 38, which asked women if they received enough emotional support from healthcare professionals whilst their baby was in the neonatal unit. This means that women who said they received enough emotional support were very likely to give a positive rating of their overall experience. Women who felt they did not receive sufficient support tended to give more negative ratings of their overall experience.

Other questions had a weaker relationship with overall experience – this means that patients' experiences in these areas had little bearing on how they rated their overall experience. An example is Question 54, which asked women if they were adequately informed about vaccinations since the birth of their baby. The relationship between information about vaccinations and women's ratings of their overall experience was weak. This means that even if women were not adequately informed they may have given negative ratings of their overall experience, or if they were not informed, women may still have given positive ratings of their overall experience.

It is useful for maternity care providers to know which questions strongly relate to their women's overall experience as these are the areas on which they should focus their improvement efforts.

In Figure 19, each dot shows a specific survey question for University Hospital Kerry. Questions at the top of the graph are strongly related to overall experience, while those at the bottom have a weaker relationship. Questions to the right of the graph scored below the national average, while those on the left scored above it.

The improvement map for each hospital is unique and gives specific information on where a hospital is doing well, and areas where improvements are needed. An interactive version of the improvement map is also available at http://www.yourexperience.ie/, along with instructions on how to interpret it.



Figure 19. Improvement Map for responses of women who gave birth in University Hospital Kerry. 1.0 • 38 These Qs have a strong These Qs have a strong relationship relationship with overall Stronger relationship • 57 with overall experience and scored experience and scored above the below the national average national average Relationship with overall experience • 27° 13 43 • 22 33 2124 1729 **28** □ 10 • 45 44 • 8 • 35 53 48 • 11 26 52 Weaker relationship • 49 • 25 • 51 These Qs have weaker relationship with These Qs have weaker relationship with •°3**§**2 overall experience and scored above the overall experience and scored below the national average. 0.0 -2.5 -1.5 -1.0 -0.5 1.0 2.5 Above average Below average Difference from national average





Appendix 2: Description of models of maternity care

There are multiple types of maternity care, often described as 'models' of maternity care, available across Ireland. Each model of maternity care involves a varied mix of maternity services and healthcare professionals. These models of care, and where they are provided, are described in detail below.

Public care

Also known as combined care or shared care. Regular antenatal check-ups with midwives and or obstetricians in the hospital and, in most cases, with your general practitioner (GP). Labour and birth in the hospital. Postnatal care in a public ward in the hospital with subsequent postnatal check-ups in a community setting.

Consultant-led care private or semi-private

Antenatal check-ups with a private obstetrician (chosen by the woman) with the option of sharing these with your GP as part of combined/shared care. Labour and birth in the hospital with care provided by an obstetrician/the obstetrician's team and hospital midwives. Postnatal care in a private or semi-private ward in the hospital with subsequent postnatal check-ups in a community setting.

DOMINO (Domiciliary In and Out)

Antenatal check-ups with one midwife or a small team of midwives in the hospital or in a community setting, with the option of sharing these antenatal checks-ups with a GP as part of combined/shared care. Labour and birth in the hospital. Transfer home within 12-24 hours after birth. Postnatal care in a public ward in the hospital with subsequent postnatal check-ups in a community setting.

Midwifery-led care with birth in a midwifery-led unit (Cavan General and Our Lady of Lourdes Hospital Drogheda only)

Antenatal check-ups with a midwife or a small team of midwives in a midwifery-led unit or in a community setting. Labour and birth in a midwifery-led unit. Postnatal care in a midwifery-led unit with subsequent postnatal check-ups in a community setting.



Community midwifery team care

Antenatal check-ups with a midwife or a small team of midwives in the hospital or in a community setting, with the option of sharing these antenatal check-ups with your GP as part of combined/shared care. Labour and birth in the hospital. Postnatal care in a public ward in the hospital with subsequent postnatal check-ups in a community setting.

Home birth with hospital based or self-employed community midwives (SECM)

Antenatal check-ups at home or in a community setting with either a hospital-based or self-employed community midwife (chosen by the woman). Labour and birth at home with care provided by a midwife. Postnatal care in a community setting.



References

1. Department of Health. Creating a better future together: national maternity strategy 2016-2026. 2016.











